Current Chemistry Letters 13 (2024) 483-490

Contents lists available at GrowingScience

Current Chemistry Letters

homepage: www.GrowingScience.com

# Ionic liquid mediated efficient synthesis of 2,4,5-triarylimidazoles via green economical multicomponent reaction

# Ramesh A. Mokal<sup>a\*</sup> and Suresh C. Jadhavar<sup>a</sup>

<sup>a</sup>Department of Chemistry, Yogeshwari Mahavidyalaya, Ambajogai, Beed (MH), Affiliated to Dr. Babasaheb Ambedkar Marathwada University, Aurangabad, Maharashtra, India

<u>CHRONICLE</u>	A B S T R A C T
Article history: Received October 4, 2023 Received in revised form January 10, 2024 Accepted March 3, 2024 Available online March 5, 2024	In the present work, a new protocol was developed for the synthesis of 2,4,5-triaryl imidazoles via three component condensation of aryl aldehyde, benzil and ammonium acetate in the presence of 1-butyl-3-methyl-imidazolium hexafluoro phosphate ([BMIM][PF6]) as a catalyst under reflux in ethanol. The present protocol has many beneficial advantages such as excellent yields, easy workup procedure, green catalyst and purification of the targeted molecules without the use of column chromatography which increases the green chemistry value of the present work.
Keywords: 2,4,5-triaryl imidazole Benzil 1-butyl-3-methyl-imidazolium hexafluoro phosphate	WOIK.
multicomponent reaction	© 2024 by the authors; licensee Growing Science, Canada.

# 1. Introduction

Multicomponent reactions (MCRs) have great importance in organic synthesis due to the high functional group tolerance and have properties like high atom economy, synthetic efficiency, lower operational cost than multistep synthesis, and easy separation of the products.<sup>1</sup> The synthesis of 2,4,5-triarylimidazole is an important example of multicomponent condensation reactions.<sup>2</sup> The nitrogen containing heterocyclic compounds has great interest to organic chemists for many years due to the broad range of biological activities.<sup>3-5</sup> Among them the 2,4,5-triarylimidazole derivatives possess a crucial spectrum of biological activities like anti-epileptic,<sup>6</sup> anti-inflammatory,<sup>7</sup> inhibitors of P38 MAP kinase,<sup>8</sup> glucagon receptor antagonists,<sup>9</sup> antiviral,<sup>10</sup> and anti-cancer activities.<sup>11</sup> Imidazole is a versatile core which found in many naturally occurring compounds (**Fig.1**).

In the literature, various protocols have been reported for the synthesis of 2,4,5-triarylimidazole by three component condensation reaction of aldehydes, benzil and ammonium acetate in the presence of different catalytic materials such as L-proline,<sup>12</sup> NiFe<sub>2</sub>O<sub>4</sub>/geopolymer,<sup>13</sup> (CTA)<sub>3</sub>PMo-MMT,<sup>14</sup> Fe<sub>3</sub>O<sub>4</sub>@PVA–SO<sub>3</sub>H,<sup>15</sup> *p*-TSA,<sup>16</sup> chitosan-SO<sub>3</sub>H,<sup>17</sup> caffeine-H<sub>3</sub>PO<sub>4</sub>,<sup>18</sup> citrate trisulfonic acid,<sup>19</sup> silica sulfuric acid,<sup>20</sup> TiCl<sub>4</sub>.SiO<sub>2</sub>,<sup>21</sup> InCl<sub>3</sub>.3H<sub>2</sub>O,<sup>22</sup> Pumice@SO<sub>3</sub>H,<sup>23</sup> modified-silica-coated cobalt ferrite nanoparticles with tungstic acid,<sup>24</sup> LADES@MNP,<sup>25</sup> Fe-DTPMP,<sup>26</sup> Cu<sub>2</sub>O/Fe<sub>3</sub>O<sub>4</sub>@guarana,<sup>27</sup> Zn(OAc)<sub>2</sub>.2H<sub>2</sub>O,<sup>28</sup> trichloromelamine,<sup>29</sup> etc. Also, divergent five-membered heterocycles were synthesized using a universal and effective [3+2] cycloaddition reaction path under thermal condition.<sup>30</sup>

In the recent era, ionic liquids have revolutionized research which played a diversified role in the chemical science. They have been employed as a solvent as well as a catalyst in synthetic organic chemistry due to its significant chemical

<sup>\*</sup> Corresponding author E-mail address <u>rameshmokal1981@gmail.com</u> (R. A. Mokal)

<sup>© 2024</sup> by the authors; licensee Growing Science, Canada doi: 10.5267/j.ccl.2024.3.001

and physical properties like high thermal stability, lower vapor pressure, excellent solvating capability, enough liquid range, and good ionic conductivity. The diverse ionic liquids have been used for the synthesis of multi-substituted imidazole derivatives such as [BMIM][BF4],<sup>31</sup> [H-NP][HSO4],<sup>32</sup> [HNMP][HSO4],<sup>33</sup> [Et<sub>3</sub>NH][HSO4],<sup>34</sup> [(4-SB)T(4-SPh)][PHSO4],<sup>35</sup> [Hmim][HSO4],<sup>36</sup> [2-(imm)-4-{b(immh)m}c][HSO4],<sup>37</sup> mesoporous organosilica supported benzotriazolium ionic liquid,<sup>38</sup> etc.

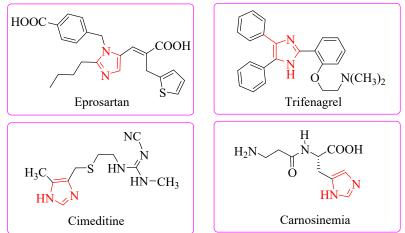


Fig.1. Biologically active drugs containing imidazole core

In consideration of some drawbacks and limitations in front of the researchers such as expensive catalyst, lower yields, lengthy and critical workup procedure etc., herein we report a newer eco-friendly protocol for the one-pot synthesis of 2,4,5-triarylimidazole from aryl aldehyde, benzil and ammonium acetate in the presence of green catalyst 1-butyl-3-methyl-imidazolium hexafluoro phosphate ([BMIM][PF<sub>6</sub>]) under reflux condition in ethanol.

### 2. Result and Discussion

For the selection of optimized reaction conditions, we have chosen three component reactions of p-methyl benzaldehyde (1b), benzil (2), and ammonium acetate (3) as a pilot of reaction (Scheme 1).



Scheme 1. Pilot reaction for the synthesis of 4,5-diphenyl-2-p-tolyl-1H-imidazole (4b)

At first, we carried out the pilot reaction without catalyst with and without solvent at different temperatures as shown in **Table 1**. The reaction did not proceed to any extent of formation of targeted molecule, which supports the need of the catalyst in the synthesis of multi-substituted imidazoles. Then the reaction mixture was agitated at room temperature in the presence of an ionic liquid [BMIM][PF<sub>6</sub>] under solvent-free conditions as well as in combination with solvent like ethanol. But at room temperature, the reaction did not proceed to any extent. Hence, the model reaction was carried out under reflux condition in ethanol. The desired product of the pilot reaction was obtained in 2.5hrs with excellent yield (**Table 1, Entry** 7).

Table 1. Optimization of reaction conditions for the synthesis of 4,5-diphenyl-2-*p*-tolyl-1*H*-imidazole (4b)

Entry	Condition	Temperature	Time (min)	Yield (%)
1	Catalyst free / Solvent free	Grinding	30	NR
2	Catalyst free / SF	Heating at 100°C	30	NR
3	Catalyst free / EtOH	Stirring at RT	60	NR
4	Catalyst free / EtOH	Reflux	60	NR
5	90 mg [BMIM][PF <sub>6</sub> ] / SF	Grinding	60	NR
6	90 mg [BMIM][PF <sub>6</sub> ] / EtOH	Stirring at RT	60	NR
7	90 mg [BMIM][PF <sub>6</sub> ] / EtOH	Reflux	120	96

Reaction condition: **1b** (1mmol), **2** (1mmol), **3** (2mmol), [BMIM][PF<sub>6</sub>] (90 mg)

The next step after selection of the optimized condition, the pilot reaction was carried out by changing the amount of catalyst to increase the yield and decrease the time of the reaction (Table 2). The best result was obtained with an optimal amount of 90 mg of the catalyst (Table 2, Entry 4). The results are summarized in Table 2.

Entry	Amount of Catalyst	Condition	Time (min)	Yield (%)
1	No catalyst/ EtOH	Reflux	60	NR
2	50 mg [BMIM][PF <sub>6</sub> ] / EtOH	Reflux	120	40
3	75 mg [BMIM][PF <sub>6</sub> ] / EtOH	Reflux	120	80
4	90 mg [BMIM][PF <sub>6</sub> ] / EtOH	Reflux	120	96
5	125 mg [BMIM][PF <sub>6</sub> ] / EtOH	Reflux	120	96

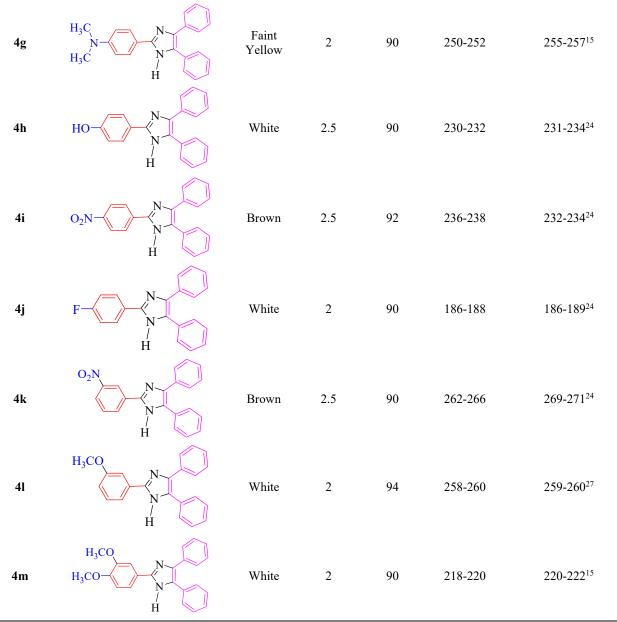
Reaction condition: 1b (1mmol), 2 (1mmol), 3 (2mmol), Reflux in EtOH

With the standardized condition, the present catalytic protocol worked very well for the synthesis of 2,4.5-triaryl imidazole analogues (**Table 3, Entry 4a-m**) from the aryl aldehydes containing electron donating groups like  $-CH_3$ ,  $-CH_2$ - $CH_3$ , -OH,  $-OCH_3$ ,  $-N(CH_3)_2$  as well as electron withdrawing groups like -F, -Cl, -Br,  $-NO_2$ . The excellent results obtained with the current protocol are summarized in **Table 3**. All obtained products were separated by simple filtration and were purified by the simple recrystalization method. While the formation of products was confirmed by analytical spectroscopic methods such as FT-IR, <sup>1</sup>H-NMR, <sup>13</sup>C-NMR, and Mass and compared with the data available in the literature.

 Table 3. Synthesis of 2,4,5-triaryl imidazole derivatives (4a-m)

Entres	Imidazole derivative	Color	Time	Yield	М	.P. (°C)
Entry		Color	(hrs.)	(%)	Found	Lit. <sup>(Ref.)</sup>
4a		White	2.5	94	272-274	273-276 <sup>24</sup>
4b	$H_3C$	White	2	96	228-230	226-229 <sup>15</sup>
4c	H <sub>3</sub> CO	White	2	96	226-228	228-231 <sup>24</sup>
4d	H <sub>3</sub> C N H	White	2.5	92	230-232	230-232 <sup>23</sup>
4e	Br	White	2	95	260-262	260-264 <sup>24</sup>
4f		Off-white	2.5	90	258-260	259-262 <sup>24</sup>

486



Reaction condition: 1 (1mmol), 2 (1mmol), 3 (2mmol), [BMIM][PF<sub>6</sub>] (90 mg), Reflux in EtOH

In order to further authenticate our work, the results obtained in the present work were compared with the literature reported work based on the catalysts, condition, time and yields as summarized in **Table 4**.

Table 4. Comparison of [BMIM][PF <sub>6</sub> ] catalyzed protocol with other literature reported protocols in the synthesis of The synt	ri-
arvl imidazoles	

Entry	Catalyst	Condition	Time (min)	Yield (%)	References
1	50 mg Fe <sub>3</sub> O <sub>4</sub> @PVA-SO <sub>3</sub> H	Reflux in EtOH	35-70	75-91	15
2	100 mg Pumice@SO <sub>3</sub> H	MW irradiation at 280W	10-15	80-92	23
3	100 mg CoFe <sub>2</sub> O <sub>4</sub> @SiO <sub>2</sub> @ (-CH <sub>2</sub> ) <sub>3</sub> OWO <sub>3</sub> H	SF Heating at 110°C	15-50	72-92	24
4	10 mol % Zn(OAc) <sub>2</sub> .2H <sub>2</sub> O	SF Heating at 70°C	60-180	74-92	28
5	70 mg Trichloromelamine	SF Heating at 110°C	60-420	86-94	29
6	90 mg [BMIM][PF <sub>6</sub> ]	Reflux in EtOH	120-150	90-96	Present work

#### 3. Conclusions

The present work describes the recent development on the synthesis of 2,4,5-triarylimidazoles via three component condensation of aryl aldehyde, benzil and ammonium acetate in the presence of [BMIM][PF<sub>6</sub>] as a greener catalyst under reflux condition in ethanol. The multisubstituted imidazole derivatives were isolated in good to excellent yields in optimum time. The present protocol has many beneficial advantages such as excellent yields, easy workup procedure, green catalyst and purification of the targeted molecules without the use of column chromatography technique which reaches the goal and increases the value of green chemistry. Also, this work discussed the current status of ionic liquids as a homogeneous catalytic materials and their efficiency in one-pot synthesis of 2,4,5-triaryl-imidazole derivatives.

#### Acknowledgement

We are very much thankful to the Yogeshwari Mahavidyalaya, Ambajogai, Beed, Maharashtra (India) for providing infrastructural facilities. We are also thankful to SAIF, Punjab University, Chandigarh for providing the good characterization.

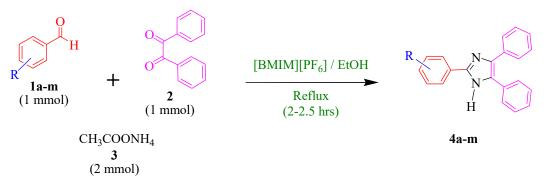
#### 4. Experimental

#### 4.1. Materials and methods

Physical constants were taken in an open capillary and are uncorrected. The PMR and CMR spectra were recorded on a Brucker Avance II 500MHz in CDCl<sub>3</sub> using TMS as an internal standard. Mass spectra were recorded on a Finnigan Mass spectrometer. The progress of the reaction was monitored by thin-layer chromatography (TLC) using Aluminum plates precoated with silica gel and visualized under UV light.

#### 4.2. General procedure for the synthesis of 2,4,5-triaryl imidazoles (4a-m)

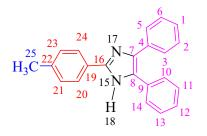
A mixture of aryl aldehyde 1 (1 mmol), benzil 2 (1 mmol), ammonium acetate 3 (2 mmol) and 90 mg [BMIM][PF<sub>6</sub>] catalyst was taken in a 100 mL round bottom flask containing 10ml ethanol (Scheme 2). The resulting reaction mixture was refluxed for 2-2.5hrs as mentioned in Table 3. The progress of the reaction was monitored by TLC which carried out in mixture of n-hexane and ethyl acetate (4:1) as a mobile phase. Once the reaction was completed, the reaction mixture was poured over 100 gm crushed ice. The solid product was separate out which were filtered on suction pump and dried under the IR lamp. The obtained solid product was purified by recrystallization using ethanol as a solvent.



Scheme 2. Synthesis of 2,4,5-triaryl imidazoles (4a-m)

4.3. Physical and Spectral data of 2,4,5-trisubstituted imidazole derivatives

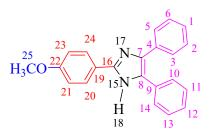
4,5-diphenyl-2-p-tolyl-1H-imidazole (4b):



Yield 96%; m.p. 228-230°C; <sup>1</sup>H NMR (500 MHz, CDCl<sub>3</sub>)  $\delta$  (ppm): 2.34 (s, 3H, Ar-CH<sub>3</sub>), 7.17 (d, J= 7.3Hz, 2H, Ar-H), 7.25-7.29 (m, 6H, Ar-H), 7.48 (d, J= 5.6Hz, 4H, Ar-H), 7.75 (d, J= 6.7Hz, 2H, Ar-H); <sup>13</sup>C NMR (500 MHz, CDCl<sub>3</sub>)  $\delta$  (ppm);

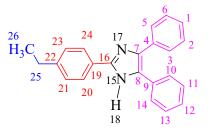
21.47 (C<sub>25</sub>), 125.39 (C<sub>20</sub>, C<sub>24</sub>), 126.88 (C<sub>3</sub>, C<sub>5</sub>, C<sub>10</sub>, C<sub>14</sub>), 127.36 (C<sub>19</sub>), 127.89 (C<sub>1</sub>, C<sub>12</sub>), 128.49 (C<sub>2</sub>, C<sub>6</sub>, C<sub>11</sub>, C<sub>13</sub>), 129.52 (C<sub>7</sub>, C<sub>8</sub>), 132.65 (C<sub>21</sub>, C<sub>23</sub>), 138.85 (C<sub>4</sub>, C<sub>9</sub>), 146.31 (C<sub>22</sub>), 175.16 (C<sub>16</sub>); MS (ESI):m/z = 311.1889 [M+H]

2-(4-methoxyphenyl)-4,5-diphenyl-1H-imidazole (4c):



Yield 96%; m.p. 226-228°C; <sup>1</sup>H NMR (500 MHz, CDCl<sub>3</sub>)  $\delta$  (ppm): 3.82 (s, 3H, Ar-CH<sub>3</sub>), 6.91 (d, J= 8.7Hz, 2H, Ar-H), 7.23-7.30 (m, 6H, Ar-H), 7.48-7.51 (m, 4H, Ar-H), 7.82 (d, J= 8.6Hz, 2H, Ar-H); <sup>13</sup>C NMR (500 MHz, CDCl<sub>3</sub>)  $\delta$  (ppm); 55.36 (C<sub>25</sub>), 114.26 (C<sub>21</sub>, C<sub>23</sub>), 122.16 (C<sub>19</sub>), 127.06 (C<sub>3</sub>, C<sub>5</sub>, C<sub>10</sub>, C<sub>14</sub>), 127.42 (C<sub>20</sub>, C<sub>24</sub>), 127.86 (C<sub>1</sub>, C<sub>12</sub>), 128.53 (C<sub>2</sub>, C<sub>6</sub>, C<sub>11</sub>, C<sub>13</sub>), 129.03 (C<sub>7</sub>), 129.92(C<sub>8</sub>), 132.45 (C<sub>4</sub>), 134.91(C<sub>9</sub>), 146.06 (C<sub>16</sub>), 160.32 (C<sub>22</sub>); MS (ESI):m/z = 327.1853 [M+H]

2-(4-ethylphenyl)-4,5-diphenyl-1H-imidazole (4d):



Yield 92%; m.p. 230-232°C; <sup>1</sup>H NMR (500 MHz, CDCl<sub>3</sub>)  $\delta$  (ppm): 1.25 (t, J= 7.5Hz, 3H, -CH<sub>3</sub>), 2.68 (q, J= 7.5Hz, 2H, -CH<sub>2</sub>), 7.24-7.28 (m, 4H, Ar-H), 7.30-7.32 (m, 4H, Ar-H), 7.51 (d, J= 7.0Hz, 4H, Ar-H), 7.82 (d, J= 8.2Hz, 2H, Ar-H); <sup>13</sup>C NMR (500 MHz, CDCl<sub>3</sub>)  $\delta$  (ppm); 15.35 (C<sub>26</sub>), 28.71 (C<sub>25</sub>), 125.51 (C<sub>20</sub>, C<sub>24</sub>), 126.86 (C<sub>3</sub>, C<sub>5</sub>, C<sub>10</sub>, C<sub>14</sub>), 127.48 (C<sub>19</sub>), 127.88 (C<sub>21</sub>, C<sub>23</sub>), 128.38 (C<sub>1</sub>, C<sub>12</sub>), 128.56 (C<sub>2</sub>, C<sub>6</sub>, C<sub>7</sub>, C<sub>8</sub>, C<sub>11</sub>, C<sub>13</sub>), 132.55 (C<sub>4</sub>, C<sub>9</sub>), 145.41 (C<sub>22</sub>), 146.11 (C<sub>16</sub>); MS (ESI):m/z = 325.1846 [M+H]

#### 2-(4-bromophenyl)-4,5-diphenyl-1H-imidazole (4e):

Yield 95%; m.p. 260-262°C; <sup>1</sup>H NMR (500 MHz, CDCl<sub>3</sub>) δ (ppm): 7.26-7.32 (m, 6H, Ar-H), 7.49-7.53 (m, 6H, Ar-H), 7.79 (d, J= 8.5Hz, 2H, Ar-H);

#### 2-(4-chlorophenyl)-4,5-diphenyl-1H-imidazole (4f):

Yield 90%; m.p. 258-260°C; <sup>1</sup>H NMR (500 MHz, CDCl<sub>3</sub>) δ (ppm): 7.26 (m, 2H, Ar-H), 7.31-7.34 (m, 4H, Ar-H), 7.42 (m, 2H, Ar-H), 7.50 (d, J= 7.2Hz, 4H, Ar-H), 7.81 (m, J= 8Hz, 2H, Ar-H); MS (ESI):m/z = 331.1363 [M+H].

## References

- 1) Raheem A. A., and Saleh A. T. (2021) Multicomponent reactions synthesis of triaryl-1*H* imidazoles using reductive-oxidative reactions by MnO<sub>2</sub>-FeSO<sub>4</sub> as a catalyst. *JCHR*, 11(2), 223-226.
- Sonar J., Pardeshi S., Dokhe S., Pawar R., Kharat K., Zine A., Matsagar B., Wu K., and Thore S. (2019) An efficient method for the synthesis of 2,4,5-trisubstituted imidazoles using lactic acid as promoter. *SN Appl. Sci.*, 1, 1045.
- Sadowski M., Synkiewicz-Musialska B., and Kula K. (2024) (1E, 3E)-1,4-Dinitro-1,3-butadiene-Synthesis, spectral characteristics and computational study based on MEDT, ADME and PASS simulation., *Molecules*, 29(2), 542.
- 4) Sadowskia M., and Kula K. (2024) Nitro-functionalized analogues of 1,3-butadiene: An overview of characteristic, synthesis, chemical transformations and biological activity. Curr. Chem. Lett., 13, 15-30.
- 5) Kula K., Nagatsky R., Sadowski M., Siumka Y., and Demchuk O. M. (**2023**) Arylcyanomethylenequinone oximes: An overview of synthesis, chemical transformations, and biological activity. *Molecules*, 28(13), 5229.
- 6) Mishra R., and Ganguly S. (2012) Imidazole as an anti-epileptic: an overview. *Med. Chem. Res.*, 21(12), 3929-3939.

- 7) Trommenschlager A., Chotard F., Bertrand B., Amor S., Dondaine L., Picquet M., Richard P., Bettaieb A., Gendre P.L., Paul C., Goze C., and Bodio E. (2017) Gold(i)–BODIPY–imidazole bimetallic complexes as new potential anti-inflammatory and anticancer trackable agents. *Dalton Trans.*, 46(25), 8051-8056.
- 8) Gebre S. H. (2021) Recent developments in the fabrication of magnetic nanoparticles for the synthesis of trisubstituted pyridines and imidazoles: A green approach. *Synth. Commun.*, 51(11), 1669-1699.
- 9) Al Munsur A. Z., Roy H. N., and Imon M. K. (2020) Highly efficient and metal-free synthesis of tri-and tetrasubstituted imidazole catalyzed by 3-picolinic acid. *Arabian J. Chem.* 13(12), 8807-8814.
- Gong K. K., Tang X. L., Liu Y. S., Li P. L., and Li G. Q. (2016) Imidazole alkaloids from the South China Sea sponge pericharax heteroraphis and their cytotoxic and antiviral activities. *Molecules* 21(2), 150-157.
- Ali I., Lone M. N., and Aboul-Enein H. Y. (2017) Imidazoles as potential anticancer agents. *Med. Chem. Commun.* 8(9), 1742–1773.
- 12) Aghahosseini H., Ramazani A., Ślepokura K., and Lis T. (2018) The first protection-free synthesis of magnetic bifunctional l-proline as a highly active and versatile artificial enzyme: Synthesis of imidazole derivatives. J. Colloid Interface Sci., 511, 222-232.
- 13) Hajizadeh Z., Radinekiyan F., Eivazzadeh-Keihan R., and Maleki A. (2020) Development of novel and green NiFe<sub>2</sub>O<sub>4</sub>/geopolymer nanocatalyst based on bentonite for synthesis of imidazole heterocycles by ultrasonic irradiations. *Sci. Rep.*, 10, 11671, 1-11.
- 14) Masteri-Farahani M., Ezabadi A., Mazarei R., Ataeinia P., Shahsavarifar S., and Mousavi F. (2020) A new nanocomposite catalyst based on clay-supported heteropolyacid for the green synthesis of 2,4,5-trisubstituted imidazoles. *Appl. Organomet. Chem.*, 34, e5727.
- 15) Maleki A., Rahimi J., and Valadi K. (2019) Sulfonated Fe<sub>3</sub>O<sub>4</sub>@PVA superparamagnetic nanostructure: Design, in-situ preparation, characterization and application in the synthesis of imidazoles as a highly efficient organic–inorganic Bronsted acid catalyst. *Nano-Struct. Nano-Objects*, 18, 100264.
- 16) Kumar V., Mamgain R., and Singh N. (2012) Synthesis of substituted imidazoles via a multi-component condensation catalyzed by *p*-toluene sulfonic acid, PTSA. *Res. J. Chem. Sci.*, 2, 18-23.
- 17) Khan K., and Siddiqui Z. N. (2015) An efficient synthesis of tri- and tetrasubstituted imidazoles from benzils using functionalized chitosan as biodegradable solid acid catalyst. *Ind. Eng. Chem. Res.*, 54, 6611-6618.
- 18) Saghanezhad S. J., Sayahi M. H., Imanifar I., Mombeni M., and Hamood S. D. (**2017**) Caffeine-H<sub>3</sub>PO<sub>4</sub>: a novel acidic catalyst for various one-pot multicomponent reactions. *Res. Chem. Intermed.*, 43, 6521-6536.
- 19) Kanaani E., and Esfahani M. N. (2018) Citrate trisulfonic acid: A heterogeneous organocatalyst for the synthesis of highly substituted imidazoles. J. Chin. Chem. Soc., 66, 119-125.
- 20) Shaabani A., and Rahmati A. (2006). Silica sulfuric acid as an efficient and recoverable catalyst for the synthesis of trisubstituted imidazoles. J. Mol. Catal. A., 249, 246-248.
- 21) Zamani L., Mirjalili B. B. F., and Namazian M. (2013) One-pot synthesis of 2,4,5-trisubstituted-1*H*-imidazoles promoted by nano-TiCl<sub>4</sub>.SiO<sub>2</sub>: An experimental and theoretical study. *Chemija*, 24, 312–319.
- 22) Das Sharma S., Hazarika P., and Konwar D. (2008) An efficient and one-pot synthesis of 2,4,5-trisubstituted and 1,2,4,5-tetrasubstituted imidazoles catalyzed by InCl<sub>3</sub>.3H<sub>2</sub>O. *Tetrahedron Lett.*, 49, 2216-2220.
- 23) Tambe A., Gadhave A., Pathare A., and Shirole G. (2021) Novel Pumice@SO<sub>3</sub>H catalyzed efficient synthesis of 2,4,5-triarylimidazoles and acridine-1,8-diones under microwave assisted solvent-free path. *Sustain. Chem. Pharm.*, 22, 100485.
- 24) Kermanizadeh S., Naeimi H., and Mousavi S. (2023) An efficient and eco-compatible multicomponent synthesis of 2,4,5-trisubstituted imidazole derivatives using modified-silica-coated cobalt ferrite nanoparticles with tungstic acid. *Dalton Trans.*, 52, 1257-1267.
- 25) Ngugyen T. T., Le, N. P. T., Nguyen, T. T., and Tran, P. H., (2019) An efficient multicomponent synthesis of 2,4,5-trisubstituted and 1,2,4,5-tetrasubstituted imidazoles catalyzed by a magnetic nanoparticle supported Lewis acidic deep eutectic solvent. *RSC Adv.*, 9, 38148-38153.
- 26) Arpanahi F., and Goodajdar B. M. (2020) Iron-phosphonate nanomaterial: as a novel and efficient organicinorganic hybrid catalyst for solvent-free synthesis of tri-substituted imidazole derivatives. J. Inorg. Organomet. Polym. Mater., 30, 2572-2581.
- 27) Varzi Z., Esmaeili M. S., Taheri-Ledari R., and Maleki A. (2021) Facile synthesis of imidazoles by an efficient and eco-friendly heterogeneous catalytic system constructed of Fe<sub>3</sub>O<sub>4</sub> and Cu<sub>2</sub>O nanoparticles, and guarana as a natural basis. *Inorg. Chem. Commun.*, 125, 108465.
- 28) Chinta B., Satyadev T. N. V. S. S., and Adilakshmi G. V. (2023) Zn(OAc)<sub>2</sub>.2H<sub>2</sub>O-catalyzed one-pot synthesis of divergently substituted Imidazoles, *Curr. Chem. Lett.*, 12, 175–184.
- 29) Mirjalili B. F., Bamonirib A., and Mohaghegh N. (**2013**) One-pot synthesis of 2,4,5-tri-substituted-1*H*-imidazoles promoted by trichloromelamine. Curr. Chem. Lett., 2, 35–42.
- 30) Kras J., Sadowski M., Zawadzińska K., Nagatsky R., Woliński P., Kula K., and Łapczuk A., (2023) Thermal [3+2] cycloaddition reactions as most universal way for the effective preparation of five-membered nitrogen containing heterocycles. *SciRad*, 2(3), 247-267.
- Shirole G. D., and Shelke S.N. (2016) Ionic Liquid: An efficient and facile catalyst for the synthesis of trisubstituted imidazole derivatives via multi-component pathway using green techniques. *Lett. Org. Chem.*, 13, 742-748.

- 490
- 32) Alinezhad H., Tajbakhsh M., Maleki B., and Oushi F. P. (2020) Acidic ionic liquid [H-NP]HSO<sub>4</sub> promoted one-pot synthesis of dihydro-1*H*-indeno[1,2-*b*]pyridines and polysubstituted imidazoles. *Polycycl. Aromat. Compd.*, 40, 1485-1500.
- 33) Shirole G. D. (2021) Ionic liquid mediated one pot synthesis of 2,4,5-triarylimidazoles from 1,3-diaryl pyrazole carbaldehydes under solvent-free condition. *Het. Lett.*, 11(3) 387-392.
- 34) Deng X., Zhou Z., Zhang A., and Xie G. (2013) Brønsted acid ionic liquid [Et<sub>3</sub>NH][HSO<sub>4</sub>] as an efficient and reusable catalyst for the synthesis of 2,4,5-triaryl-1*H*-imidazoles. *Res. Chem. Intermed.*, 39, 1101-1108.
- 35) Banothu J., Gali R., Velpula R., and Bavantula R. (2013) Brønsted acidic ionic liquid catalyzed an efficient and eco-friendly protocol for the synthesis of 2,4,5-trisubstituted-1*H*-imidazoles under solvent-free conditions. *Arabian J. Chem.*, 10(2), S2754-S2761.
- 36) Khosropour, A. R., (2008) Synthesis of 2,4,5-trisubstituted imidazoles catalyzed by [Hmim]HSO<sub>4</sub> as a powerful brönsted acidic ionic liquid. *Can. J. Chem.*, 86, 264-269.
- 37) Hilal D. A., and Hanoon H. D. (2020) Bronsted acidic ionic liquid catalyzed an eco-friendly and efficient procedure for synthesis of 2,4,5-trisubstituted imidazole derivatives under ultrasound irradiation and optimal conditions. *Res. Chem. Intermed.*, 46, 1521-1538.
- 38) Tan J., Li J. R., and Hu Y. L. (2020) Novel and efficient multifunctional periodic mesoporous organosilica supported benzotriazolium ionic liquids for reusable synthesis of 2,4,5-trisubstituted imidazoles. J. Saudi. Chem. Soc., 24, 777-784.



© 2024 by the authors; licensee Growing Science, Canada. This is an open access article distributed under the terms and conditions of the Creative Commons Attribution (CC-BY) license (http://creativecommons.org/licenses/by/4.0/).